

EUROPEAN COMMISSION

> Brussels, 29.6.2017 SWD(2017) 242 final

COMMISSION STAFF WORKING DOCUMENT Accompanying the document

Report from the Commission to the European Parliament and the Council

concerning the exchange through the European Criminal Records Information System (ECRIS) of information extracted from criminal records between the Member States

{COM(2017) 341 final}

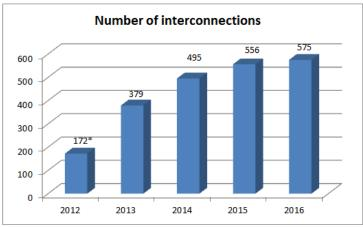
1. ECRIS exchanges in numbers

1.1. Connected Member States

The table hereunder shows the history of the Member States' connection to the ECRIS network.

Month	Year	Live MS	# MS
		2012	
		AT CZ DE DK EE ES FR UK EL IE LT LV NL PL	
Apr	2012	RO	15
May	2012	FI	16
Jun	2012	SK	17
Jul	2012	BE and BG	19
Oct	2012	HU	20
		2013	
Feb	2013	IT	21
Mar	2013	CY	22
Jul	2013	HR	23
Aug	2013	LU	24
Sep	2013	SE	25
		2014	
Apr	2014	SI (test only)	25
		2016	1
Feb	2016	MT	26
		2017	
Jan	2017	SI and PT	28

The graph below illustrates the evolution of the number of interconnections over the five years of ECRIS operation. The total possible number of interconnections is 756 (27*28).



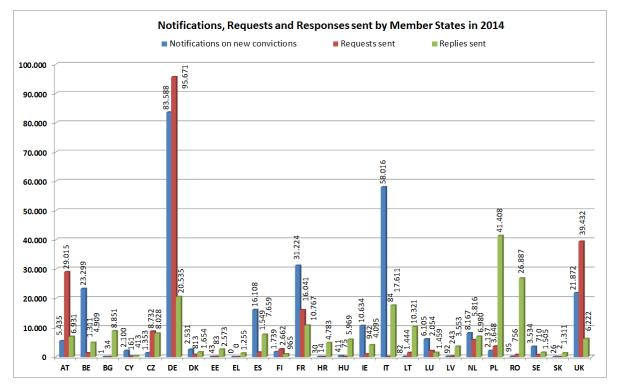
^{*}only 8 months of ECRIS activity in 2012

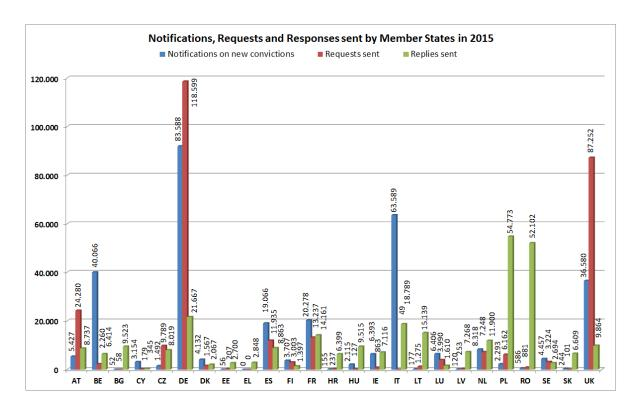
The table below shows the evolution of the number of interconnections for each Member State over the years, with indication of the percentage of all possible interconnections (with 28 Member States live) and of the operational ones (with Member States interconnected at that time).

	ť	2012 20 MS live	4	ť	2013 25 MS live	4	ť	2014 25 MS live	4	t.	2015 25 MS live	4	t	2016 26 MS live	4
Member State	Partners	% of 19	<u> </u>	Partners		% of 27	Partners	% of 24	Ĺ	Partners	% of 24	% of 27	Partners		% of 27
AT	18	95%	67%	23	96%	85%	24	100%	89%	24	100%	89%	25	100%	93%
BE	3	16%	11%	21	88%	78%	22	92%	81%	24	100%	89%	24	96%	89%
BG	8	42%	30%	19	79%	70%	20	83%	74%	22	92%	81%	22	88%	81%
СҮ	-	-	-	7	29%	26%	17	71%	63%	20	83%	74%	20	80%	74%
CZ	3	16%	11%	15	63%	56%	22	92%	81%	22	92%	81%	24	96%	89%
DE	6	32%	22%	13	54%	48%	22	92%	81%	24	100%	89%	24	96%	89%
DK	7	37%	26%	19	79%	70%	23	96%	85%	23	96%	85%	23	92%	85%
EE	9	47%	33%	17	71%	63%	19	79%	70%	22	92%	81%	22	88%	81%
EL	7	37%	26%	9	38%	33%	13	54%	48%	18	75%	67%	18	72%	67%
ES	14	74%	52%	21	88%	78%	24	100%	89%	24	100%	89%	24	96%	89%
FI	9	47%	33%	14	58%	52%	21	88%	78%	24	100%	89%	24	96%	89%
FR	11	58%	41%	20	83%	74%	24	100%	89%	24	100%	89%	24	96%	89%
HR	-	-	-	3	13%	11%	11	46%	41%	14	58%	52%	17	68%	63%
HU	1	5%	4%	12	50%	44%	18	75%	67%	20	83%	74%	22	88%	81%
IE	8	42%	30%	21	88%	78%	23	96%	85%	23	96%	85%	25	100%	93%
IT	-	-	-	16	67%	59%	20	83%	74%	23	96%	85%	23	92%	85%
LT	11	58%	41%	18	75%	67%	21	88%	78%	22	92%	81%	23	92%	85%
LU	-	-	-	17	71%	63%	19	79%	70%	21	88%	78%	23	92%	85%
LV	6	32%	22%	11	46%	41%	19	79%	70%	25	104%	93%	25	100%	93%
MT		0%	0%	-	-	-	-	-	-	-	-	-	3	12%	11%
NL	14	74%	52%	20	83%	74%	23	96%	85%	24	100%	89%	24	96%	89%
PL	12	63%	44%	19	79%	70%	23	96%	85%	24	100%	89%	24	96%	89%
RO	11	58%	41%	18	75%	67%	20	83%	74%	24	100%	89%	24	96%	89%
SE	-	-	-	6	25%	22%	23	96%	85%	24	100%	89%	24	96%	89%
SK	1	5%	4%	2	8%	7%	5	21%	19%	19	79%	70%	20	80%	74%
UK	13	68%	48%	18	75%	67%	19	79%	70%	22	92%	81%	24	96%	89%
TOTAL	172	45%	23%	379	63%	50%	495	83%	65%	556	93%	74%	575	88%	76%

1.2. Number of notifications, requests and replies per Member State

The graphs below illustrate the volumes of notifications on new convictions sent, the requests for information sent and the replies sent for the interconnected Member States in 2014 and 2015.





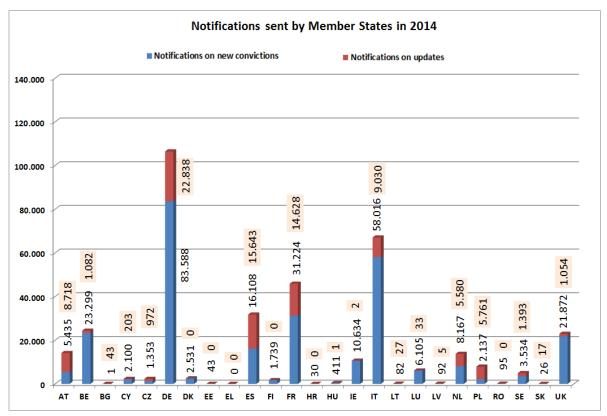
EN

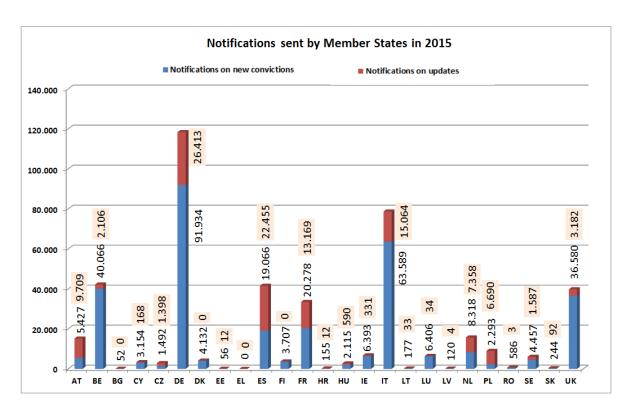
The table below gives an overview of the most active Member States in terms of volume of notifications on new convictions sent, requests and replies to requests, all together and per each category of messages - in the years 2014-2016.

2014	2015	2016									
	States in terms of tota	al volume of									
notifications, request	ts and replies sent										
DE - 28,7%	DE - 25,6%	DE - 24,9%									
IT - 10,9%	UK - 14,7%	UK - 13,7%									
UK - 9,7%	IT - 9,1%	IT - 7,7%									
FR - 8,3%	PL - 7,0%	PL - 6,6%									
PL - 6,8%	RO - 5,6%	RO - 5,5%									
Most active Member new convictions											
DE - 30,0%	DE - 28,7%	DE - 29,7%									
IT - 20,8%	IT - 19,8%	IT - 19,0%									
FR - 11,2%	BE - 12,5%	BE - 13,6%									
BE - 8,4%	UK - 11,4%	UK - 9,9%									
UK - 7,9%	FR - 6,3%	ES - 9,0%									
Most active Member	States in terms of iss	ued requests									
DE - 45,3%	DE - 40,0%	DE - 38,6%									
UK - 18,7%	UK - 29,4%	UK - 26,7%									
AT - 13,7%	AT - 8,2%	CZ - 10,1%									
FR - 7,6%	FR - 4,5%	AT - 6,9%									
CZ - 4,1%	ES - 4,0%	ES - 3,7%									
Most active Member States in terms of amount of replies sent											
PL - 20,0%	PL - 18,9%	PL - 17,4%									
RO - 13,0%	RO - 17,9%	RO - 16,2%									
DE - 9,9%	DE - 7,5%	SK - 9,1%									
IT - 8,5%	IT - 6,5%	DE - 6,2%									
FR - 5,2%	LT - 5,2%	IT - 5,1%									

1.3. Notifications

The graphs below present the volume of notifications issued by the interconnected Member States in 2014 and 2015 sorted by new convictions and updates on previously sent notifications.





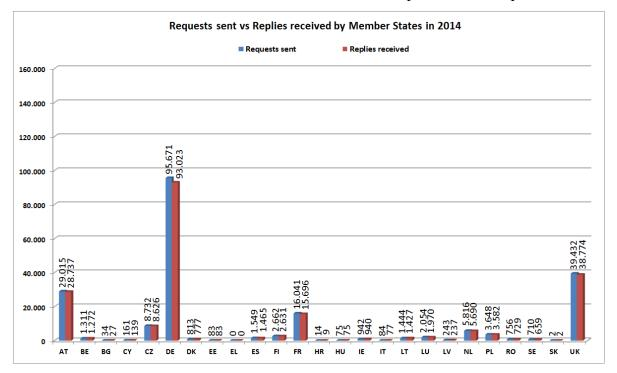
Notifications													
2012 2013 2014 2015 2016													
New conviction	51.089	68%	194.040	76%	278.623	76%	320.799	74%	331.878	73%			
Conviction update	24.339	32%	60.695	24%	86.954	24%	110.376	26%	121.245	27%			
	75.428		254.735		365.577		431.175		453.123				

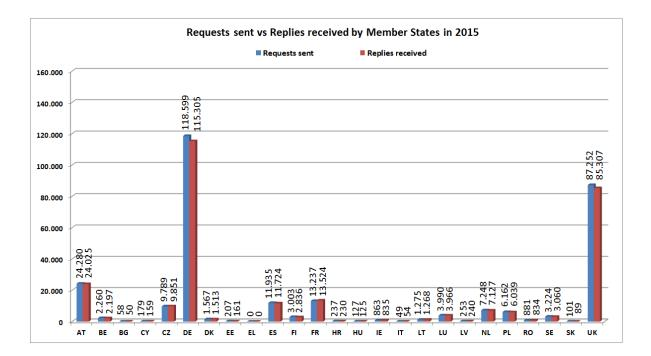
The table below presents the proportion of sent notifications on new convictions and updates during the whole ECRIS operation period.

*only 8 months of ECRIS activity in 2012

1.4. Requests for information

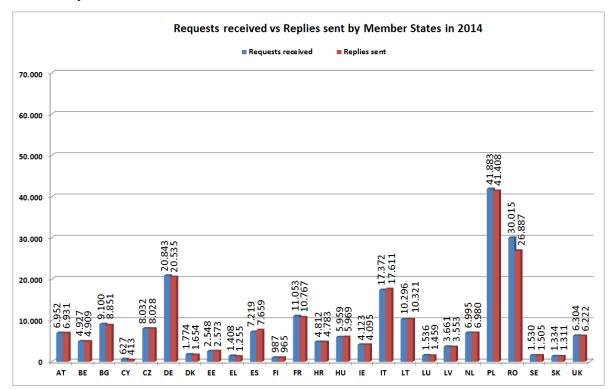
The graphs below compare the volume of requests for information sent by all interconnected Member States in 2014 and 2015 to the volume of received replies to these requests.

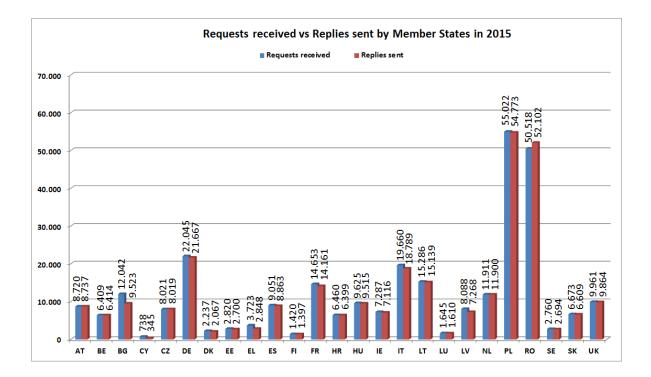




1.5. Replies to requests

The graphs below illustrate the volume of replies sent by all interconnected Member States in 2014 and 2015 in comparison with the volume of corresponding requests for information received by them.





1.6. Requests for criminal proceedings and other purposes

The table below presents the proportion between number of requests for criminal proceedings and number of requests for other purposes than criminal proceedings sent per year during the whole ECRIS operation period.

				Reques	sts					
2012 2013 2014 2015										16
For criminal proceedings	41.601	82%	104.500	81%	171.286	81%	244.604	84%	279.573	78%
For other purposes	8.927	18%	25.125	19%	39.882	19%	45.143	16%	79.112	22%
	50.528		129.625		211.168		289.747		358.685	

The table below details the volumes of requests per type of purpose for the requests sent for criminal proceedings and for other purposes than criminal proceedings.

Requests for Criminal Proceedings		20	14			20	15			20	16	
Requests for criminal Proceedings		Α	В			Α	В			Α	В	
001000 - criminal proceeding	79.383	46,3%	37,6%		131.941	53,9%	45,5%		146.757	52,5%	40,9%	
001001 - court trial	90.568	52,9%	42,9%	81,1%	110.978	45,4%	38,3%	84,4%	131.158	46,9%	36,6%	77,9%
001002 - the execution of the conviction	1.335	0,8%	0,6%	, í	1.685	0,7%	0,6%	ŕ	1.658	0,6%	0,5%	ľ,
			0,070				0,070				0,570	
	171.286	100,0%			244.604	100,0%			279.573	100,0%		
Requests for Other Purposes		20 C				20				20		
002000 - non-criminal proceeding from a competent administrative			В			С	В			С	В	
authority	5.252	13,2%	2,5%		6.710	14,9%	2,3%		11.232	14,2%	3,1%	
002001 - obtaining a permit to carry weapons	239	0,6%	0,1%		1.995	4,4%	0,7%		2.800	3,5%	0,8%	
002002 - obtaining a hunting license	54	0,1%	0,0%		27	0,1%	0,0%		65	0,1%	0,0%	1
002003 - obtaining a fishing license	0	0,0%	0,0%		21	0,0%	0,0%		2	0,0%	0,0%	1
002004 - obtaining a VISA	24	0,1%	0,0%		313	0,7%	0,1%		273	0,3%	0,1%	1
002005 - obtaining a driving license	16	0,0%	0,0%		37	0,1%	0,0%		44	0,1%	0,0%]
002006 - changing nationality	584	1,5%	0,3%		452	1,0%	0,2%		1.113	1,4%	0,3%	
002007 - obtaining a permit to use explosives	60	0,2%	0,0%		79	0,2%	0,0%		142	0,2%	0,0%	
002008 - obtaining a detective license	0	0,0%	0,0%		1	0,0%	0,0%		1	0,0%	0,0%	
002010 - obtaining a broking license	1	0,0%	0,0%		0	0,0%	0,0%		1	0,0%	0,0%	
obtaining a license of insurance agent or of brokerage in insurances	0	0,0%	0,0%		1	0,0%	0,0%		1	0,0%	0,0%	
002012 - obtaining a license of advocate	52 0,1% 0,0% 28 0,1% 0,0%	25	0,0%	0,0%	1							
002014 - obtaining a flying license	0	0,0%	0,0%		0	0,0%	0,0%		2	0,0%	0,0%	1
002016 - obtaining a driving instructor's license	1	0,0%	0,0%		6	0,0%	0,0%		3	0,0%	0,0%	
002018 - obtaining a license for supplying services in regards to excise	2	0,0%	0,0%		0 0,0% 0,0%			0,0%	0,0%			
goods exempted from taxation	3	0,0%	0,0%		U	0,0%	0,0%		1	0,0%	0,0%	
002019 - obtaining a license of a trainer in civil aviation security	9	0,0%	0,0%		0,0%	0,0%		3	0,0%	0,0%		
003000 - employment vetting	78	0,2%	0,0%		59	0,1%	0,0%		312	0,4%	0,1%	
003001 - employment in relation with children	7.184	18,0%	3,4%	10.00	523	1,2%	0,2%	45.000	7	0,0%	0,0%	00.40
003002 - employment in relation with disabled persons	4	0,0%	0,0%	18,9%	2	0,0%	0,0%	15,6%	4	0,0%	0,0%	22,1%
003003 - employment in the public sector	205	0,5%	0,1%		254	0,6%	0,1%		227	0,3%	0,1%]
003004 - employment in the police or law-enforcement authorities	67	0,2%	0,0%		81	0,2%	0,0%		122	0,2%	0,0%	
003005 - employment in airport authorities	109	0,3%	0,1%		107	0,2%	0,0%		112	0,1%	0,0%	1
003006 - employment in security services (private sector)	96	0,2%	0,0%		224	0,5%	0,1%		389	0,5%	0,1%	
003007 - obtaining a permit to work or familiarise with confidential information	35	0,1%	0,0%		93	0,2%	0,0%		235	0,3%	0,1%	
003008 - obtaining a permit to perform armed/unarmed bodyguard and property protection	3	0,0%	0,0%		3	0,0%	0,0%		4	0,0%	0,0%	1
003009 - employment as teacher	4	0,0%	0,0%		3	0,0%	0,0%		3	0,0%	0,0%	1
003010 - employment as university teacher	25	0,1%	0,0%		3	0,0%	0,0%		0	0,0%	0,0%	1
003011 - employment as a professional soldier	1	0,0%	0,0%		10	0,0%	0,0%		2	0,0%	0,0%	1
003013 - employment professional driver or taxi driver	2	0,0%	0,0%		33	0,1%	0,0%		34	0,0%	0,0%	1
003101 - recruiting a person for professional or organized voluntary												1
		0,0%	0,0%		4.081	9,0%	1,4%		7.828	9,9%	2,2%	
	1											
activities involving direct and regular contacts with children						0.00/	0.00/		0	0.00/	0.001	
activities involving direct and regular contacts with children 003014 - employment as professional job agent or career adviser	2	0,0%	0,0%		0	0,0%	0,0%		0	0,0%	0,0%	
activities involving direct and regular contacts with children	2 25.769	0,0% 64,6%	0,0% 12,2%		0 29.985	66,4%	0,0%		54.124	68,4%	0,0%	
activities involving direct and regular contacts with children 003014 - employment as professional job agent or career adviser 004000 - non-criminal proceeding from the person concerned for		,	,		-	,	,		-	,		

* The columns marked with **A** give percentage of certain type of requests out of the requests for the purpose of criminal proceedings. The columns marked with **B** give percentage of certain type of requests out of all requests issued. The columns marked with **C** give percentage of certain type of requests out of the requests for other purposes than criminal proceedings.

1.7. Requests concerning EU nationals and TCN

The table below represents the proportion of requests concerning EU nationals, Third Country Nationals and Stateless persons respectively per year during the whole ECRIS operation period.

Nationalities in requests												
	20	12	2013 2014				20	15	2016			
EU nationals	48.398	95%	115.412	89%	187.888	89%	261.944	90%	324.997	<mark>91%</mark>		
TCN	2.503	5%	14.164	11%	23.234	11%	27.704	10%	33.607	9%		
Stateless	8	0,02%	49	0,04%	46	0,02%	99	0,03%	81	0,02%		
	50.909		129.625		211.168		289.747		358.685			

1.8. Replies containing conviction information

The table below shows the proportions of different types of replies sent per year during the ECRIS operation period.

		Re	olies to re	quests						
	20	12	20	13	20	14	20	15	20	16
Response: no convictions	31.901	67%	80.926	65%	127.513	62%	180.128	62%	219.983	63%
Response: one or more convictions	14.248	30%	38.251	31%	63.498	31%	92.004	32%	105.860	30%
Denial - not allowed to answer	300	1%	726	1%	3.863	2%	4.371	2%	<mark>5.38</mark> 3	2%
Problem: Multiple persons found	443	1%	1.414	1%	6.303	3%	4.156	1%	8.862	3%
Problem: Person deceased	101	0%	30	0%	84	0%	108	0%	159	0%
Problem: Not a national	460	1%	2.839	2%	4.804	2%	9.751	3%	10.428	3%
Problem: Fingerprints do not match main identity	1	0%	4	0%	23	0%	1	0,00%	6	0%
	47.454		124.190		206.088		290.519		350.681	

2. Individual Member States statistics

The tables below present, for each Member State, the **number of convictions of nationals of other Member States** (EU non-nationals) handed down on its territory **versus** the **number of sent notifications**; the **number of sent requests**; as well as the **number of received requests versus** the **number of sent replies** in the years 2014- 2016.

Portugal and Slovenia were not connected to ECRIS by the end of 2016, so there are no tables for these two Member States. The tables for Bulgaria, Cyprus and Denmark do not contain conviction data as these Member States have not provided the Commission with such data. For France the statistics for 2016 were not available yet.

The information on convictions of EU non-nationals is vital for evaluation whether all their convictions have been notified to the respective Member States of nationality.

In many Member States the volume of notifications on new convictions exceeds the volume of convictions of nationals of other Member States. At request, the concerned Member States informed the Commission about incorrect classification of updates as notifications on

new convictions. In some cases, this disproportion was caused by sending a large backlog of old notifications in a certain year. The Netherlands sent data including not only convictions as defined in the Framework Decision 2009/315/JHA, but also other types of decisions in criminal proceedings registered in its criminal records. The conviction data communicated by these Member States cannot therefore serve for the purpose of analysis of the relation between the convictions and notifications.

	AUSTRIA 2014 2015 2016														
			2014					2015					2016		
MS	Convic- tions	Notifica- tions	Sent Requests	Received Requests	Replies to Requests	Convi- ctions	Notifica- tions	Sent Requests	Received Requests	Replies to Requests	Convi- ctions	Notifica- tions	Sent Requests	Received Requests	
BE	5	6	263	5	5	12	14	226	29	29	12	13	359	16	16
BG	291	316	464	5	5	263	274	456	3	3	240	255	538	1	1
СҮ	1	2	12	0	0	2	2	31	1	1	0	0	46	0	0
CZ	230	236	1179	530	529	189	212	977	530	530	144	167	836	614	615
DE	788	896	12872	5274	5254	692	759	9784	6662	6673	718	812	9222	7767	7760
DK	3	3	153	34	34	2	2	119	77	76	1	3	147	94	94
EE	7	7	109	1	1	12	17	82	6	6	11	15	107	17	17
EL	25	22	329	0	0	21	28	240	0	0	18	21	214	0	0
ES	16	15	564	19	18	17	21	455	71	71	9	9	557	91	91
FI	2	3	75	4	4	2	3	59	17	17	4	4	94	18	18
FR	24	28	610	539	539	14	21	691	344	343	23	44	896	305	303
HR	368	434	2472	0	0	386	429	1163	16	16	392	450	812	32	32
HU	592	661	1393	57	57	665	739	1866	77	76	603	694	2048	96	96
IE	1	1	62	17	17	2	2	58	5	5	1	2	102	23	23
IT	100	141	1240	0	0	118	152	1309	1	1	99	139	1861	2	2
LT	58	55	228	10	10	43	51	228	50	64	53	60	209	17	17
LU	0	0	94	36	36	0	0	97	120	120	2	2	95	72	71
LV	21	18	146	4	4	16	17	107	7	7	12	14	134	7	7
MT	0	0	0	0	0	1	0	0	0	0	0	1	49	0	0
NL	46	59	307	77	77	48	56	380	125	124	32	44	436	120	121
PL	419	483	2499	119	119	377	504	1482	98	97	302	428	1127	135	136
PT	22	0	0	0	0	30	0	0	0	0	14	0	0	0	0
RO	1420	1511	2151	48	48	1.459	1581	2653	42	42	1269	1381	3201	54	55
SE	8	7	176	26	26	12	13	177	115	113	8	16	192	186	186
SI	112	0	0	0	0	113	0	0	0	0	125	1	2	0	0
SK	459	515	993	1	1	491	512	1259	32	31	464	484	1553	67	66
UK	13	16	624	146	147	14	18	381	292	292	19	29	412	316	316
TOTAL	5031	5435	29015	6952	6931	5.001	5427	24280	8720	8737	4575	5088	25249	10050	10043

								BELGIUN	1						
			2014					2015					2016		
MS	Convi- ctions	Notifica- tions	Sent Requests	Received Requests	Replies to Requests	Convi- ctions	Notifica- tions	Sent Requests	Received Requests	Replies to Requests	Convi- ctions	Notifica- tions	Sent Requests	Received Requests	Replies to Requests
AT	28	23	5	263	261	39	51	29	226	229	40	59	16	359	350
BG	1538	1185	7	0	0	1887	2255	38	2	2	1546	2100	69	1	0
СҮ	7	5	0	0	0	15	16	19	1	1	13	16	3	1	1
CZ	119	85	1	181	181	114	130	24	138	138	84	171	35	154	153
DE	634	614	73	1416	1413	763	739	133	1938	1932	632	1060	171	2296	2245
DK	24	26	3	43	40	34	47	6	76	75	27	77	4	94	94
EE	13	7	1	0	0	17	20	5	8	4	10	31	19	14	18
EL	449	0	0	0	0	455	295	5	0	0	336	672	4	0	0
ES	1158	1001	43	30	29	1230	1730	76	211	208	1053	1730	57	289	291
FI	26	10	1	21	20	15	38	4	19	20	17	45	7	24	24
FR	5545	5239	777	1272	1269	6054	8010	1030	1108	1124	5393	9565	1421	1100	1093
HR	85	64	0	0	0	126	144	22	1	1	113	168	9	16	13
HU	117	119	0	1	1	159	173	28	5	5	109	233	19	5	5
IE	72	83	5	26	26	121	118	20	15	14	48	131	6	27	28
IT	3800	3330	29	1	1	4383	6265	59	1	1	3756	6376	86	1	1
LT	128	143	3	18	18	131	175	22	18	18	114	228	24	21	21
LU	138	156	24	306	302	168	182	51	562	574	157	250	72	449	438
LV	52	37	2	2	2	66	78	8	2	2	41	91	18	5	5
MT	9	0	0	0	0	6	0	0	0	0	4	0	0	0	0
NL	5815	5052	225	758	768	8408	9326	425	1075	1068	6440	11106	676	1344	1352
PL	2434	2185	15	77	78	2639	3435	57	97	98	2299	3893	57	125	122
PT	1265	0	0	0	0	1520	0	0	0	0	1307	0	0	0	0
RO	4039	3455	87	28	28	4637	5754	145	22	22	3902	5651	179	36	34
SE	30	35	2	35	36	41	48	9	94	92	27	106	7	170	163
SI	14	0	0	0	0	27	0	0	0	0	14	0	0	0	0
SK	347	0	0	0	0	516	482	1	2	2	406	567	0	9	7
UK	391	445	8	449	436	435	555	44	788	784	363	849	71	662	665
TOTAL	28277	23299	1311	4927	4909	34006	40066	2260	6409	6414	28251	45175	3030	7202	7123

							I	BULGARI	A						
			2014					2015					2016		
MS	Convi- ctions	Notifica- tions	Sent Requests	Received Requests	Replies to Requests	Convi- ctions	Notifica- tions	Sent Requests		Replies to Requests	Convi- ctions	Notifica- tions	Sent Requests	Received Requests	Replies to Requests
AT		0	5	464	463		0	3	456	451		3	1	538	530
BE		0	0	7	7		3	2	38	38		3	1	69	66
СҮ		0	0	60	54		0	3	40	35		1	1	22	22
CZ		0	0	1176	1197		0	2	1596	1593		1	0	1775	1764
DE		0	1	6278	6032		5	5	7488	5028		6	3	7773	7643
DK		0	0	43	37		0	1	63	63		0	0	90	90
EE		0	0	1	1		0	1	5	5		0	0	12	12
EL		0	10	0	0		15	15	0	0		34	3	0	0
ES		0	1	84	81		0	1	712	700		1	8	929	921
FI		0	0	57	57		0	1	69	59		2	0	58	60
FR		0	1	624	616		1	5	514	511		6	1	539	541
HR		0	0	0	0		0	0	0	0		0	0	0	0
HU		0	0	0	0		2	1	0	0		1	0	0	0
IE		0	0	8	10		1	1	3	3		0	2	14	14
IT		0	5	2	2		1	5	0	0		8	4	1	1
LT		0	0	0	0		0	1	8	7		0	0	5	6
LU		0	0	23	23		0	1	106	105		0	0	53	53
LV		0	0	0	0		0	1	1	1		0	0	4	4
MT		0	0	0	0		0	0	0	0		0	0	0	0
NL		1	6	179	175		2	2	186	179		6	1	252	253
PL		0	0	79	79		1	1	48	45		6	0	68	70
PT		0	0	0	0		0	0	0	0		0	0	0	0
RO		0	4	10	10		15	3	17	16		41	1	10	11
SE		0	1	5	7		0	1	65	61		3	0	118	119
SI		0	0	0	0		0	0	0	0		0	1	0	0
SK		0	0	0	0		0	0	0	0		0	0	0	0
UK		0	0	0	0		6	2	627	623		12	0	845	854
TOTAL		1	34	9100	8851		52	58	12042	9523		134	27	13175	13034

EN

								CYPRUS							
			2014					2015					2016		
MS	Convi- ctions	Notifica- tions	Sent Requests	Received Requests	Replies to Requests	Convi- ctions	Notifica- tions	Sent Requests		Replies to Requests	Convi- ctions	Notifica- tions	Sent Requests		Replies to Requests
AT		0	0	12	3		5	1	31	12		14	0	46	2
BE		3	0	0	0		4	1	19	2		4	1	3	2
BG		416	60	0	0		487	40	3	1		412	22	1	0
CZ		2	0	10	3		7	0	25	9		9	1	39	14
DE		2	1	0	0		18	3	69	8		9	4	81	11
DK		3	0	8	1		2	2	0	0		1	1	2	0
EE		0	0	0	0		9	0	5	0		7	1	3	0
EL		511	32	0	0		1338	79	0	0		1203	6	0	0
ES		1	0	1	1		5	1	4	0		11	2	25	6
FI		0	0	0	0		3	0	0	0		0	2	0	0
FR		11	0	401	256		21	0	276	156		12	1	204	45
HR		0	0	0	0		0	0	0	0		0	0	0	0
HU		0	0	0	0		0	0	0	0		0	0	0	0
IE		3	0	1	1		6	0	0	0		2	0	5	0
IT		6	1	0	0		11	1	0	0		10	2	0	0
LT		0	0	0	0		0	0	0	0		0	0	0	0
LU		0	0	0	0		0	0	0	0		0	1	0	0
LV		20	0	0	0		24	0	1	0		29	1	3	3
MT		0	0	0	0		0	0	0	0		0	0	0	0
NL		5	0	3	1		8	3	5	5		2	1	12	8
PL		46	2	29	19		99	6	27	15		49	5	34	16
PT		0	0	0	0		0	0	0	0		0	0	0	0
RO		747	49	8	4		824	24	4	3		753	10	6	3
SE		7	0	1	0		14	2	47	33		11	1	75	68
SI		0	0	0	0		0	0	0	0		0	0	0	0
SK		0	0	0	0		9	0	0	0		31	1	1	0
UK		317	16	153	124		260	16	222	101		471	7	145	54
TOTAL		2100	161	627	413		3154	179	738	345		3040	70	685	232

							CZE	CH REPU	BLIC						
			2014					2015					2016		
MS	Convi- ctions	Notifica- tions	Sent Requests	Received Requests	Replies to Requests	Convi- ctions	Notifica- tions	Sent Requests	Received Requests	Replies to Requests	Convi- ctions	Notifica- tions	Sent Requests	Received Requests	Replies to Requests
AT	48	56	530	1179	1177	62	67	530	977	977	70	73	614	836	837
BE	1	1	181	1	1	12	12	138	24	24	4	5	154	35	35
BG	213	237	1176	0	0	197	218	1596	2	2	223	231	1775	0	0
СҮ	0	0	10	0	0	0	1	25	0	0	1	1	39	1	1
DE	135	139	1339	6104	6104	128	140	1315	6087	6088	131	127	1506	8750	8750
DK	1	6	62	23	23	4	5	55	68	68	4	4	83	80	80
EE	1	1	62	0	0	1	1	46	6	6	4	5	55	13	13
EL	4	2	49	0	0	7	15	169	0	0	11	16	242	0	0
ES	10	11	307	12	12	1	3	350	74	74	6	6	444	140	140
FI	0	0	36	0	0	1	0	61	12	12	1	1	84	14	14
FR	15	15	484	494	494	26	24	522	375	375	18	25	572	306	306
HR	23	42	244	1	1	31	53	221	6	6	28	40	290	8	8
HU	15	20	243	0	0	43	54	467	1	1	52	57	669	1	1
IE	2	3	114	6	6	7	9	144	6	6	1	1	133	23	23
П	31	33	573	0	0	33	36	668	0	0	35	33	892	0	0
LT	18	37	104	6	6	13	43	108	4	4	19	45	138	10	10
LU	0	0	19	23	22	0	1	5	99	99	0	0	20	48	48
LV	32	22	80	0	0	42	61	105	4	4	29	54	150	7	7
МТ	0	0	0	0	0	0	0	0	0	0	0	0	0	0	0
NL	15	23	297	68	67	9	11	308	73	73	24	24	388	76	76
PL	285	348	1788	104	104	280	318	1678	136	134	372	397	2292	145	146
PT	7	0	0	0	0	2	0	0	0	0	7	0	0	0	0
RO	229	352	967	2	2	316	404	1175	3	3	376	457	1465	5	5
SE	4	5	67	9	9	15	16	103	64	63	4	5	152	117	117
SI	4	0	0	0	0	10	0	0	0	0	7	0	0	0	0
SK	2226	0	0	0	0	2196	0	0	0	0	2208	2200	23739	294	294
UK	17	0	0	0	0	15	0	0	0	0	30	40	1054	1988	1986
TOTAL	3336	1353	8732	8032	8028	3451	1492	9789	8021	8019	3665	3847	36950	12897	12897



							(GERMAN	Y						
			2014					2015					2016		
MS	Convi- ctions	Notifica- tions	Sent Requests	Received Requests	Replies to Requests	Convi- ctions	Notifica- tions	Sent Requests	Received Requests	Replies to Requests	Convi- ctions	Notifica- tions	Sent Requests	Received Requests	Replies to Requests
AT	2115	2475	5274	12872	12815	2030	2269	6662	9784	9636	2159	2269	7767	9222	8930
BE	530	576	1416	73	74	564	604	1938	133	120	544	572	2296	171	161
BG	5876	5907	6278	1	1	6700	6888	7488	5	4	7907	7995	7773	3	2
СҮ	8	0	0	1	1	9	20	69	3	2	8	8	81	4	1
CZ	2388	2568	6104	1339	1309	2257	2383	6087	1315	1310	2486	2608	8750	1506	1498
DK	233	252	493	84	82	216	244	698	117	108	238	239	758	165	158
EE	235	179	82	2	2	243	308	333	13	12	251	308	339	24	21
EL	3751	0	0	0	0	3708	1531	1780	0	0	4097	4140	4750	0	0
ES	1390	1515	3113	153	149	1414	1472	2839	783	783	1393	1437	3640	901	898
FI	59	59	103	135	122	58	65	243	202	185	48	55	217	191	182
FR	2732	2947	6389	1023	1026	2604	2720	6915	752	741	2515	2628	7916	722	718
HR	3094	4783	2044	12	8	3183	3951	4544	149	142	3988	4596	5662	217	211
HU	2791	2844	2901	8	7	3343	3568	4658	2	2	3594	3791	5231	11	11
IE	111	126	232	133	124	113	121	253	59	53	125	125	319	101	93
IT	8890	10422	12079	6	6	9036	9906	12419	15	15	9132	9753	13985	8	8
LT	2129	2392	2570	173	169	2170	2280	2778	213	208	2268	2434	3484	375	367
LU	225	238	838	216	205	241	238	958	322	321	235	242	1113	298	297
LV	1347	591	195	30	27	1338	1577	1189	70	65	1388	1543	1424	79	78
MT	4	0	0	0	0	7	0	0	0	0	9	0	0	0	0
NL	2486	4186	4077	1492	1473	2378	2764	6207	1823	1830	2406	2742	6568	2152	2144
PL	21391	22586	24989	1173	1145	22085	23133	25547	2935	2875	22805	23659	29033	2514	2444
PT	1802	0	0	0	0	1745	0	0	0	0	1716	0	0	0	0
RO	18623	17740	14561	126	122	20822	22944	20937	136	131	22736	24515	24463	111	107
SE	212	1	0	1	1	204	543	318	342	321	213	227	540	597	573
SI	402	0	0	0	0	408	0	0	0	0	479	0	0	0	0
SK	1358	0	0	0	0	1502	1330	1800	14	11	1502	1542	2317	31	31
UK	994	1201	1933	1790	1667	987	1075	1939	2858	2792	934	994	2243	2998	2916
TOTAL	85176	83588	95671	20843	20535	89365	91934	118599	22045	21667	95176	98422	140669	22401	21849

							I	DENMAR	к						
			2014					2015					2016		
MS	Convi- ctions	Notifica- tions	Sent Requests	Received Requests	Replies to Requests	Convi- ctions	Notifica- tions	Sent Requests		Replies to Requests	Convi- ctions	Notifica- tions	Sent Requests	Received Requests	Replies to Requests
AT		10	34	153	144		14	77	119	116		11	94	147	139
BE		16	43	3	2		21	76	6	6		18	94	4	4
BG		117	43	0	0		215	63	1	1		226	90	0	0
CY		3	8	0	0		0	0	2	2		0	2	1	1
CZ		13	23	62	61		15	68	55	50		8	80	83	82
DE		184	84	493	473		301	117	698	609		246	165	758	712
EE		16	24	0	0		34	66	6	3		29	79	15	18
EL		0	1	0	0		0	0	0	0		7	41	0	0
ES		25	30	7	7		44	73	77	74		75	97	105	101
FI		11	25	21	19		33	72	30	30		29	95	26	26
FR		25	39	457	449		51	84	305	293		52	100	233	224
HR		0	0	0	0		0	0	0	0		0	0	0	0
HU		21	30	1	1		42	68	0	0		51	86	1	1
IE		8	18	27	27		21	69	26	25		20	88	29	29
IT		45	32	0	0		88	74	0	0		70	95	0	0
LT		264	49	38	34		469	89	45	44		428	99	25	25
LU		1	12	21	21		2	54	63	60		0	85	45	43
LV		47	23	4	4		108	68	3	3		120	84	11	11
MT		0	0	0	0		0	0	0	0		0	0	0	0
NL		80	54	67	20		129	92	79	51		123	105	87	78
PL		522	56	77	73		677	77	64	63		524	98	90	85
PT		0	0	0	0		0	0	0	0		0	0	0	0
RO		670	64	12	11		1103	74	3	3		1072	114	13	13
SE		300	85	98	94		537	119	305	299		522	142	489	483
SI		0	0	0	0		0	0	0	0		0	0	0	0
SK		1	0	0	0		4	7	2	0		0	0	0	0
UK		152	36	233	214		224	80	348	335		221	94	438	429
TOTAL		2531	813	1774	1654		4132	1567	2237	2067		3852	2027	2600	2504

								ESTONIA							
			2014					2015					2016		
MS	Convi- ctions	Notifica- tions	Sent Requests	Received Requests	Replies to Requests	Convi- ctions	Notifica- tions	Sent Requests		Replies to Requests	Convi- ctions	Notifica- tions	Sent Requests		Replies to Requests
AT		0	1	109	112		0	6	82	82		0	17	107	104
BE		0	0	1	1		0	8	5	5		0	14	19	18
BG	4	2	1	0	0		2	5	1	1		0	12	0	0
СҮ		0	0	0	0		0	5	0	0		0	3	1	1
CZ		0	0	62	63		0	6	46	41		0	13	55	56
DE		3	2	82	80		0	13	333	322	1	0	24	339	328
DK		0	0	24	24		0	6	66	60		0	15	79	84
EL		0	0	0	0		0	0	0	0		0	0	0	0
ES		0	8	3	3		0	7	24	26	1	0	21	36	36
FI	6	6	29	1461	1481		3	37	1337	1270	8	3	50	1577	1501
FR		0	4	427	428		0	7	307	303		0	11	260	256
HR		0	0	0	0		0	0	0	0		0	8	0	0
HU		0	0	0	0		0	6	0	0		0	12	0	0
IE		1	0	1	1		0	5	0	0		0	13	12	12
IT		0	0	0	0		0	7	0	0	1	0	13	0	0
LT	11	26	22	18	18	1	6	28	16	16	24	0	22	32	33
LU		0	0	28	28		0	5	96	96		0	14	48	49
LV	27	0	7	48	48	21	31	14	20	20	51	9	35	47	46
MT		0	0	0	0		0	0	0	0		0	0	0	0
NL		0	1	13	13		1	6	22	22	2	0	14	18	18
PL	1	4	4	27	27		6	8	21	21	5	0	18	41	34
PT		0	0	0	0		0	0	0	0		0	0	0	0
RO	6	0	0	0	0		6	6	0	0		0	12	6	6
SE	1	1	3	18	18		0	13	95	87	1	0	24	180	181
SI		0	0	0	0		0	0	0	0		0	0	0	0
SK		0	0	0	0		1	1	2	2		0	4	0	0
UK		0	1	226	228		0	8	347	326	1	0	17	349	349
TOTAL	56	43	83	2548	2573	22	56	207	2820	2700	95	12	386	3206	3112

								GREECE							
			2014					2015					2016		
MS	Convi- ctions	Notifica- tions	Sent Requests	Received Requests	Replies to Requests	Convi- ctions	Notifica- tions	Sent Requests		Replies to Requests	Convi- ctions	Notifica- tions	Sent Requests		Replies to Requests
AT	10	0	0	329	256	13	0	0	240	197	3	0	0	214	163
BE	54	0	0	0	0	44	0	0	5	1	18	0	0	4	7
BG	1378	0	0	10	5	1133	0	0	15	10	511	0	0	3	3
СҮ	124	0	0	32	17	121	0	0	79	64	33	0	0	6	5
CZ	44	0	0	49	40	34	0	0	169	136	14	0	0	242	199
DE	1020	0	0	0	0	986	0	0	1780	1280	357	0	0	4750	2694
DK	7	0	0	1	1	9	0	0	0	0	4	0	0	41	35
EE	7	0	0	0	0	3	0	0	0	0	1	0	0	0	0
ES	14	0	0	14	11	12	0	0	56	43	6	0	0	107	91
FI	3	0	0	0	0	1	0	0	5	0	0	0	0	4	2
FR	75	0	0	511	503	48	0	0	340	335	25	0	0	292	266
HR	9	0	0	0	0	5	0	0	0	0	3	0	0	0	0
HU	34	0	0	0	0	15	0	0	0	0	9	0	0	0	0
IE	4	0	0	1	1	4	0	0	0	0	1	0	0	7	7
IT	60	0	0	0	0	70	0	0	0	0	27	0	0	0	0
LT	11	0	0	0	0	7	0	0	3	3	7	0	0	58	58
LU	0	0	0	0	0	0	0	0	16	16	0	0	0	47	41
LV	4	0	0	0	0	4	0	0	3	1	2	0	0	3	4
MT	0	0	0	0	0	0	0	0	166	0	0	0	0	0	0
NL	34	0	0	89	104	15	0	0	0	78	10	0	0	255	216
PL	126	0	0	61	51	129	0	0	60	55	47	0	0	85	65
PT	1	0	0	0	0	5	0	0	0	0	1	0	0	0	0
RO	891	0	0	34	25	707	0	0	43	28	317	0	0	28	35
SE	51	0	0	20	8	37	0	0	73	51	20	0	0	137	92
SI	4	0	0	0	0	4	0	0	0	0	0	0	0	0	0
SK	5	0	0	0	0	13	0	0	0	0	6	0	0	0	0
UK	107	0	0	257	233	81	0	0	670	550	30	0	0	630	515
TOTAL	4077	0	0	1408	1255	3500	0	0	3723	2848	1452	0	0	6913	4498



								SPAIN							
			2014					2015					2016		
MS	Convi- ctions	Notifica- tions	Sent Requests		Replies to Requests	Convi- ctions	Notifica- tions	Sent Requests		Replies to Requests	Convi- ctions	Notifica- tions	Sent Requests		Replies to Requests
AT	33	47	19	564	604	55	49	71	455	448	140	79	91	557	552
BE	280	318	30	43	45	384	372	211	76	77	561	438	289	57	57
BG	1184	1249	84	1	1	1631	1175	712	1	1	2711	2551	929	8	8
CY	3	3	1	0	0	3	2	4	1	1	5	0	25	2	2
CZ	110	120	12	307	307	173	143	74	350	344	215	167	140	444	442
DE	696	856	153	3113	3444	866	678	783	2839	2748	1077	896	901	3640	3339
DK	40	35	7	30	30	38	27	77	73	73	84	61	105	97	96
EE	44	47	3	8	8	40	27	24	7	5	78	51	36	21	23
EL	35	39	14	0	0	55	44	56	0	0	85	61	107	1	0
FI	41	39	6	68	72	53	36	17	87	87	91	58	35	123	123
FR	1403	1570	116	1375	1408	1971	1503	1065	1191	1179	2413	2454	1385	1346	1341
HR	112	528	14	0	0	115	99	41	8	8	166	141	50	0	1
HU	60	77	8	3	4	89	77	22	2	2	115	89	38	0	0
IE	109	126	24	28	32	145	103	465	23	23	211	173	589	45	44
IT	965	1076	110	4	4	1338	1140	191	6	6	1971	1726	194	5	5
LT	408	426	26	59	60	571	367	97	48	48	659	444	130	68	68
LU	5	11	0	51	51	6	3	7	141	141	12	7	25	109	108
LV	67	72	3	2	3	103	104	33	2	2	191	203	56	5	5
MT	6	0	0	0	0	11	0	0	0	0	16	0	0	0	0
NL	319	332	39	417	411	361	269	85	502	499	497	396	104	578	564
PL	622	682	45	128	130	851	627	512	188	183	1109	801	587	251	238
PT	1565	0	0	0	0	1959	0	0	0	0	3069	0	0	0	0
RO	9966	7375	649	106	105	11932	10825	3449	107	107	18042	16854	2939	72	71
SE	76	91	8	46	52	94	80	117	157	151	118	111	157	240	222
SI	25	0	0	0	0	49	0	0	0	0	73	0	0	0	0
SK	67	5	1	1	1	75	63	53	3	0	125	98	103	8	9
UK	1253	984	177	865	887	1816	1253	3769	2784	2730	2397	1969	4482	2190	2127
TOTAL	19494	16108	1549	7219	7659	24784	19066	11935	9051	8863	36231	29828	13497	9867	9445

								FINLAND)						
			2014					2015					2016		
MS	Convi- ctions	Notifica- tions	Sent Requests	Received Requests	Replies to Requests	Convi- ctions	Notifica- tions	Sent Requests	Received Requests	Replies to Requests	Convi- ctions	Notifica- tions	Sent Requests	Received Requests	Replies to Requests
AT	1	0	4	75	78	2	5	17	59	58	0	1	18	94	96
BE	3	4	21	1	1	1	5	19	4	4	1	3	24	7	7
BG	28	19	57	0	0	26	68	69	1	1	19	31	58	0	0
СҮ	0	0	0	0	0	0	0	0	0	0	0	0	0	2	0
CZ	3	1	0	36	36	6	4	12	61	62	3	11	14	84	84
DE	24	23	135	103	89	8	58	202	243	244	21	24	191	217	214
DK	3	13	21	25	23	5	9	30	72	71	3	10	26	95	97
EE	960	1126	1461	29	29	875	2294	1337	37	38	934	1778	1577	50	50
EL	2	0	0	0	0	0	3	5	0	0	4	5	4	0	0
ES	9	10	68	6	6	11	23	87	17	17	11	13	123	35	35
FR	11	4	60	421	422	10	24	82	280	281	10	10	74	223	225
HR	3	0	3	0	0	3	9	18	1	1	5	8	24	0	0
HU	8	0	1	0	0	4	14	5	0	0	4	10	6	0	0
IE	1	4	3	22	23	5	9	11	8	8	4	5	17	15	15
IT	8	9	14	0	0	2	11	26	1	1	4	14	27	0	0
LT	70	90	91	14	15	66	155	146	35	36	66	105	73	49	49
LU	0	0	0	32	31	0	0	1	103	103	0	0	2	50	50
LV	34	15	25	2	2	36	82	82	5	5	38	49	111	13	12
MT	0	0	0	0	0	0	0	0	0	0	0	0	0	0	0
NL	13	13	15	32	32	16	27	40	53	57	12	20	50	53	53
PL	33	34	53	49	47	25	62	93	44	42	41	64	93	45	43
PT	2	0	0	0	0	7	0	0	0	0	2	0	0	0	0
RO	150	152	137	1	1	129	392	164	1	1	155	288	224	5	5
SE	142	201	372	71	68	158	388	438	220	219	145	192	520	316	313
SI	0	0	0	0	0	0	0	0	0	0	0	0	0	0	0
SK	7	0	0	0	0	3	14	13	0	0	3	4	13	0	0
UK	29	21	121	68	62	24	51	106	175	148	32	43	126	167	168
TOTAL	1544	1739	2662	987	965	1422	3707	3003	1420	1397	1517	2688	3395	1520	1516



								FRANCE							
			2014					2015					2016		
MS	Convi- ctions	Notifica- tions	Sent Requests	Received Requests	Replies to Requests	Convi- ctions	Notifica- tions	Sent Requests	Received Requests	Replies to Requests	Convi- ctions	Notifica- tions	Sent Requests	Received Requests	Replies to Requests
AT	25	59	539	610	587	30	40	344	691	663	0	31	305	896	826
BE	1163	3362	1272	777	758	1090	1445	1108	1030	994	0	1084	1100	1421	1367
BG	987	1457	624	1	1	860	1074	514	5	5	0	1010	539	1	1
CY	2	4	401	0	0	3	2	276	0	0	0	5	204	1	1
CZ	141	345	494	484	471	156	214	375	522	510	0	169	306	572	558
DE	478	1291	1023	6389	6240	431	752	752	6915	6752	0	570	722	7916	7644
DK	20	52	457	39	37	17	24	305	84	76	0	22	233	100	100
EE	22	51	427	4	3	24	35	307	7	7	0	26	260	11	11
EL	78	158	511	0	0	81	120	340	0	0	0	112	292	0	0
ES	1280	2404	1375	116	111	1272	1659	1191	1065	1025	0	1468	1346	1385	1360
FI	10	42	421	60	55	9	12	280	82	59	0	10	223	74	59
HR	217	204	0	1	0	162	209	255	6	7	0	192	282	10	10
HU	160	308	274	1	1	136	228	321	12	12	0	161	271	10	10
IE	68	115	455	23	20	62	73	297	41	34	0	60	252	74	70
IT	1222	3063	1188	5	5	1283	1528	922	12	12	0	1352	792	2	2
LT	471	692	578	38	37	395	511	425	43	41	0	391	412	55	53
LU	60	153	502	890	865	48	73	357	1203	1164	0	71	301	1040	1024
LV	83	21	50	2	2	85	123	261	6	6	0	83	244	11	11
MT	5	0	0	0	0	3	0	0	0	0	0	0	0	0	0
NL	387	981	841	359	350	381	561	733	494	481	0	443	729	587	572
PL	1264	1931	820	174	171	1372	1651	708	235	230	0	1442	653	346	335
PT	5136	0	0	0	0	4902	0	0	0	0	0	0	0	0	0
RO	9178	12828	2530	88	87	8051	9047	1939	107	106	0	7847	1931	101	101
SE	32	43	161	35	26	38	44	251	161	133	0	34	212	258	180
SI	19	0	0	0	0	24	0	0	0	0	0	0	0	0	0
SK	122	269	340	0	0	133	159	336	2	2	0	152	297	6	6
UK	595	1391	758	957	940	589	694	640	1930	1842	0	644	773	1997	1916
TOTAL	23225	31224	16041	11053	10767	21637	20278	13237	14653	14161	0	17379	12679	16874	16217

								CROATIA							
			2014					2015					2016		
MS	Convi- ctions	Notifica- tions	Sent Requests	Received Requests	Replies to Requests	Convi- ctions	Notifica- tions	Sent Requests	Received Requests	Replies to Requests	Convi- ctions	Notifica- tions	Sent Requests	Received Requests	Replies to Requests
AT	8	5	0	2472	2479	3	11	16	1163	1143	4	5	32	812	795
BE	0	1	0	0	0	0	0	1	22	22	0	2	16	9	9
BG	17	0	0	0	0	36	0	0	0	0	21	0	0	0	0
СҮ	0	0	0	0	0	0	0	0	0	0	0	0	0	0	0
CZ	6	6	1	244	245	12	16	6	221	219	2	3	8	290	284
DE	8	14	12	2044	2008	21	27	149	4544	4522	15	17	217	5662	5295
DK	1	0	0	0	0	1	0	0	0	0	0	0	0	0	0
EE	0	0	0	0	0	0	0	0	0	0	1	0	0	8	5
EL	4	0	0	0	0	0	0	0	0	0	0	0	0	0	0
ES	0	1	0	14	14	0	0	8	41	41	5	4	1	50	50
FI	0	0	0	3	2	0	0	1	18	9	0	0	0	24	18
FR	7	3	1	0	0	3	11	6	255	254	6	3	10	282	279
HU	10	0	0	0	0	4	0	0	0	0	10	4	47	0	0
IE	0	0	0	1	1	0	0	0	0	0	3	0	1	10	10
IT	22	0	0	0	0	27	42	36	0	0	13	15	36	0	0
LT	0	0	0	0	0	0	0	0	0	0	0	9	0	2	2
LU	0	0	0	0	0	0	0	0	0	0	0	0	0	41	39
LV	0	0	0	0	0	0	0	1	1	1	0	0	0	3	3
MT	0	0	0	0	0	0	0	0	0	0	0	0	0	0	0
NL	3	0	0	12	12	4	6	2	50	44	5	1	3	59	58
PL	3	0	0	19	19	5	8	3	25	25	7	2	1	45	40
PT	0	0	0	0	0	0	0	0	0	0	1	0	0	0	0
RO	9	0	0	0	0	24	32	1	2	2	17	7	2	2	1
SE	1	0	0	3	3	2	2	6	55	55	2	0	0	104	98
SI	20	0	0	0	0	43	0	0	0	0	39	0	0	0	0
SK	6	0	0	0	0	8	0	0	0	0	5	0	0	0	0
UK	18	0	0	0	0	18	0	1	63	62	27	29	4	204	200
TOTAL	143	30	14	4812	4783	211	155	237	6460	6399	183	101	378	7607	7186



	-						I	UNGAR	Y						
			2014					2015					2016		
MS	Convi- ctions	Notifica- tions	Sent Requests	Received Requests	Replies to Requests	Convi- ctions	Notifica- tions	Sent Requests	Received Requests	Replies to Requests	Convi- ctions	Notifica- tions	Sent Requests	Received Requests	Replies to Requests
AT	147	104	57	1393	1454	117	151	77	1866	1842	122	131	96	2048	2039
BE	37	14	1	0	0	25	34	5	28	28	26	27	5	19	19
BG	69	45	0	0	0	61	85	0	1	1	62	61	0	0	0
СҮ	3	0	0	0	0	0	0	0	0	0	1	0	0	0	0
CZ	23	17	0	243	243	12	21	1	467	457	20	19	1	669	671
DE	131	93	8	2901	2831	125	164	2	4658	4640	136	140	11	5231	5049
DK	0	0	1	30	30	4	4	0	68	63	7	6	1	86	86
EE	0	0	0	0	0	1	1	0	6	1	3	3	0	12	17
EL	11	0	0	0	0	9	0	0	0	0	4	0	0	0	0
ES	6	14	3	8	8	4	5	2	22	22	9	11	0	38	38
FI	0	0	0	1	1	0	0	0	5	5	0	0	0	6	6
FR	25	19	1	274	271	49	53	12	321	314	43	44	10	271	265
HR	31	0	0	0	0	30	0	0	0	0	55	59	0	47	47
IE	3	2	0	6	6	5	6	0	3	3	1	1	1	13	13
IT	52	18	1	0	0	53	63	3	0	0	64	64	4	0	0
LT	7	12	0	1	1	3	3	0	5	5	9	9	0	12	12
LU	0	0	0	35	32	0	0	2	114	117	2	2	0	56	57
LV	4	0	0	0	0	0	0	0	3	3	1	1	0	3	3
MT	2	0	0	0	0	1	0	0	0	0	0	0	0	0	0
NL	30	0	1	68	68	38	49	1	143	138	34	34	4	238	243
PL	54	40	0	39	38	44	56	1	65	61	60	60	0	69	61
PT	2	0	0	0	0	4	0	0	0	0	4	0	0	0	0
RO	1204	0	0	0	0	1037	1367	6	29	28	1287	1316	7	21	21
SE	17	14	1	11	0	13	22	9	72	69	9	9	0	129	119
SI	19	0	0	0	11	19	0	0	0	0	26	0	0	0	0
SK	193	0	0	0	0	164	0	0	0	0	202	199	3	0	0
UK	27	19	1	949	975	27	31	6	1749	1718	28	31	7	2168	2181
TOTAL	2097	411	75	5959	5969	1845	2115	127	9625	9515	2215	2227	150	11136	10947

								IRELAND							
			2014					2015					2016		
MS	Convi- ctions	Notifica- tions	Sent Requests	Received Requests	Replies to Requests	Convi- ctions	Notifica- tions	Sent Requests		Replies to Requests	Convi- ctions	Notifica- tions	Sent Requests		Replies to Requests
AT	10	2	17	62	61	8	3	5	58	57	0	1	23	102	105
BE	18	9	26	5	5	7	4	15	20	20	56	4	27	6	8
BG	200	42	8	0	0	175	31	3	1	1	199	21	14	2	2
СҮ	0	0	1	0	0	8	2	0	0	0	0	0	5	0	0
CZ	859	224	6	114	114	1201	134	6	144	144	1199	117	23	133	135
DE	507	76	133	232	224	281	45	59	253	251	159	25	101	319	305
DK	3	1	27	18	17	4	2	26	69	68	25	2	29	88	87
EE	143	73	1	0	0	142	43	0	5	1	100	25	12	13	17
EL	38	12	1	0	0	25	1	0	0	0	34	5	7	0	0
ES	230	29	28	24	23	74	33	23	465	453	99	17	45	589	592
FI	38	2	22	3	3	9	2	8	11	10	38	2	15	17	17
FR	230	95	23	455	455	486	58	41	297	294	146	35	74	252	257
HR	53	1	1	0	0	138	0	0	0	0	137	0	10	1	1
HU	521	104	6	0	0	516	79	3	0	0	452	64	13	1	1
IT	222	0	0	0	0	376	100	23	0	0	219	32	28	0	0
LT	6265	1807	59	44	43	6244	872	49	51	50	5409	687	72	43	44
LU	1	0	3	30	29	12	2	0	105	105	0	0	9	40	40
LV	2920	839	18	13	11	2718	458	25	2	2	2773	384	24	6	6
MT	1	0	0	0	0	0	0	0	0	0	0	2	11	4	4
NL	202	26	32	88	71	191	37	25	116	116	67	12	34	145	145
PL	13410	3153	98	400	391	12729	1982	56	524	521	11968	1326	116	482	466
PT	254	0	0	0	0	636	0	0	0	0	404	0	0	0	0
RO	6003	1885	135	3	3	6965	1103	100	5	5	6424	922	128	10	9
SE	147	8	10	7	7	11	3	6	59	55	6	4	16	105	105
SI	72	0	0	0	0	39	0	0	0	0	18	0	0	0	0
SK	1177	0	0	0	0	787	380	3	2	2	1091	129	14	2	3
UK	6580	2246	287	2625	2638	6541	1019	387	5100	4961	5364	639	934	7735	7626
TOTAL	40104	10634	942	4123	4095	40323	6393	863	7287	7116	36387	4455	1784	10095	9975



								ITALY							
			2014					2015					2016		
MS	Convi- ctions	Notifica- tions	Sent Requests	Received Requests	Replies to Requests	Convi- ctions	Notifica- tions	Sent Requests		Replies to Requests	Convi- ctions	Notifica- tions	Sent Requests	Received Requests	Replies to Requests
AT	96	98	0	1240	1189	104	114	1	1309	1254	84	145	2	1861	1556
BE	205	220	1	29	29	184	197	1	59	50	174	481	1	86	72
BG	1059	1157	2	5	4	962	1002	0	5	5	1032	1435	1	4	3
СҮ	3	18	0	1	0	1	1	0	1	1	1	7	0	2	2
CZ	198	199	0	573	569	198	214	0	668	662	159	307	0	892	875
DE	1104	1326	6	12081	12466	969	1016	15	12419	11839	1025	2339	8	13985	10564
DK	29	36	0	32	31	20	20	0	74	71	12	15	0	95	92
EE	23	18	0	0	0	18	19	0	7	6	9	34	0	13	13
EL	109	0	0	0	0	107	0	0	0	0	74	0	0	0	0
ES	242	241	4	110	106	234	253	6	191	183	242	547	5	194	139
FI	4	74	0	14	12	5	4	1	26	19	7	16	0	27	15
FR	802	890	5	1188	1181	752	804	12	922	907	795	2126	2	792	696
HR	538	0	0	0	0	459	5122	0	36	35	430	2882	0	36	26
HU	232	1389	0	1	1	186	220	0	3	3	194	369	0	4	4
IE	15	0	0	0	0	17	140	0	23	21	22	20	0	28	24
LT	187	189	0	13	11	175	180	0	26	26	171	560	0	30	28
LU	10	10	0	86	85	5	6	0	141	135	11	19	1	17	12
LV	42	43	0	1	1	63	65	0	8	5	39	102	0	10	10
MT	13	0	0	0	0	12	0	0	0	0	5	0	0	0	0
NL	85	89	1	258	256	106	157	0	139	137	106	190	1	125	103
PL	1088	1091	5	67	67	1065	1089	0	104	102	974	2499	0	87	79
PT	54	0	0	0	0	34	0	0	0	0	64	0	0	0	0
RO	18845	50564	57	211	205	18096	52599	10	256	235	17829	48426	11	272	223
SE	25	160	0	20	14	18	22	1	144	106	24	32	1	222	104
SI	134	0	0	0	0	147	0	0	0	0	136	0	0	0	0
SK	141	0	0	0	0	149	151	0	7	6	104	114	0	14	14
UK	207	204	3	1442	1384	186	194	2	3092	2981	196	306	1	3634	3197
TOTAL	25490	58016	84	17372	17611	24272	63589	49	19660	18789	23919	62971	34	22430	17851

							L	ITHUANI	A						
			2014					2015					2016		
MS	Convi- ctions	Notifica- tions	Sent Requests	Received Requests	Replies to Requests	Convi- ctions	Notifica- tions	Sent Requests	Received Requests	Replies to Requests	Convi- ctions	Notifica- tions	Sent Requests	Received Requests	Replies to Requests
AT	0	0	10	228	227	2	0	50	228	225	2	0	17	209	214
BE	0	0	18	3	3	0	0	18	22	19	0	0	21	24	27
BG	2	1	0	0	0	0	2	8	1	1	0	1	5	0	0
СҮ	0	0	0	0	0	0	0	0	0	0	0	0	0	0	0
CZ	0	0	6	104	104	1	0	4	108	105	1	0	10	138	140
DE	6	4	173	2570	2582	5	7	213	2778	2750	11	12	375	3484	3520
DK	0	0	38	49	48	0	2	45	89	86	0	0	25	99	99
EE	12	5	18	22	23	6	13	16	28	27	5	5	32	22	23
EL	0	0	0	0	0	0	0	3	0	0	0	0	58	0	0
ES	0	0	59	26	25	0	1	48	97	98	0	0	68	130	130
FI	0	0	14	91	94	1	0	35	146	141	0	0	49	73	75
FR	1	1	38	578	584	2	0	43	425	424	2	2	55	412	413
HR	0	0	0	0	0	0	0	0	0	0	0	0	2	0	0
HU	0	0	1	0	59	1	0	5	0	0	0	0	12	0	0
IE	0	0	44	59	0	0	0	51	49	49	0	0	43	72	73
IT	3	1	13	0	36	2	5	26	0	0	0	1	30	0	0
LU	0	0	2	36	75	0	0	4	107	107	0	0	1	74	74
LV	44	40	45	74	0	64	48	63	44	43	53	62	77	64	61
MT	0	0	0	0	73	0	0	0	0	0	0	0	0	0	0
NL	1	3	57	73	61	0	1	38	78	78	1	1	24	107	107
PL	50	24	49	62	0	51	87	63	83	83	37	5	116	97	92
PT	0	0	0	0	0	0	0	0	0	0	0	0	0	0	0
RO	12	2	5	0	0	5	11	9	0	0	4	17	13	6	6
SE	0	0	64	45	44	0	0	60	217	218	0	0	106	264	263
SI	0	0	2	0	0	0	0	0	0	0	0	0	0	0	0
SK	0	0	0	0	0	0	0	2	0	0	0	0	13	0	0
UK	2	1	788	6276	6283	1	0	471	10786	10685	1	3	359	10083	10184
TOTAL	133	82	1444	10296	10321	141	177	1275	15286	15139	117	109	1511	15358	15501

							LU	XEMBOU	IRG						
			2014					2015					2016		
MS	Convi- ctions	Notifica- tions	Sent Requests	Received Requests	Replies to Requests	Convi- ctions	Notifica- tions	Sent Requests		Replies to Requests	Convi- ctions	Notifica- tions	Sent Requests		Replies to Requests
AT	5	13	36	94	94	6	18	120	97	98	15	26	72	95	87
BE	517	1293	306	24	24	684	1437	562	51	51	614	1283	449	72	70
BG	9	28	23	0	0	7	12	106	1	1	11	33	53	0	0
СҮ	0	0	0	0	0	2	0	0	0	0	0	0	0	1	0
CZ	6	11	23	19	19	9	9	99	5	5	10	12	48	20	20
DE	286	659	216	838	825	287	622	322	958	927	245	558	298	1113	1066
DK	5	21	21	12	11	5	19	63	54	51	10	20	45	85	80
EE	1	3	28	0	0	4	3	96	5	5	5	7	48	14	14
EL	23	0	0	0	0	9	11	16	0	0	20	34	47	0	0
ES	62	117	51	0	0	65	125	141	7	7	51	132	109	25	25
FI	4	11	32	0	0	1	2	103	1	1	7	10	50	2	2
FR	1139	2669	890	502	441	1325	3001	1203	357	355	1343	2521	1040	301	287
HR	8	0	0	0	0	8	0	0	0	0	10	18	41	0	0
HU	15	22	35	0	0	16	23	114	2	2	7	20	56	0	0
IE	9	33	30	3	3	17	29	105	0	0	11	16	40	9	9
IT	371	881	87	0	0	422	649	141	0	0	366	59	17	1	0
LT	12	18	36	2	2	23	16	107	4	4	17	26	74	1	1
LV	7	4	21	0	0	7	8	92	1	0	5	5	50	3	3
MT	0	0	0	0	0	1	0	0	0	0	4	0	0	0	0
NL	64	129	69	11	9	63	148	150	20	21	67	128	79	26	24
PL	38	67	41	28	29	60	100	116	29	31	33	106	79	41	30
PT	2039	0	0	0	0	2554	0	0	0	0	2294	0	0	0	0
RO	95	123	97	1	1	113	158	219	3	3	116	127	159	3	0
SE	7	3	12	2	1	8	13	97	48	46	6	9	52	97	88
SI	3	0	0	0	0	9	0	0	0	0	3	0	0	0	0
SK	8	0	0	0	0	9	3	18	2	2	7	3	18	0	0
UK	33	0	0	0	0	54	0	0	0	0	35	39	31	3	2
TOTAL	4766	6105	2054	1536	1459	5768	6406	3990	1645	1610	5312	5192	2955	1912	1808

	——														
								LATVIA							
			2014					2015					2016		
MS	Convictio ns	Notificati ons	Sent Requests	Received Requests	Response s to Requests	Convictio ns	Notificati ons	Sent Requests	Received Requests	Response s to Requests	Convictio ns	Notificati ons	Sent Requests	Received Requests	Response s to Requests
AT		0	4	146	144		0	7	107	111	1	0	7	134	116
BE	1	1	2	2	1		0	2	8	6		0	5	18	21
BG	1	0	0	0	0	3	0	1	1	1	1	2	4	0	0
СҮ		0	0	0	0		0	1	0	0		0	3	1	1
CZ	1	0	0	80	70	1	1	4	105	108		1	7	150	134
DE	3	0	30	195	163	2	4	70	1189	1067	12	10	79	1424	1074
DK		1	4	23	24	2	1	3	68	62		1	11	84	83
EE	26	25	48	7	7	29	24	20	14	7	21	35	47	35	39
EL		0	0	0	0		0	3	0	0		0	3	0	0
ES	1	0	2	3	2		0	2	33	33	3	0	5	56	56
FI		0	2	25	24		0	5	82	75	1	1	13	111	64
FR		0	2	50	49	1	1	6	261	235	4	3	11	244	240
HR		0	0	0	0		0	1	1	1		0	3	0	0
HU		0	0	0	0		0	3	0	0		0	3	0	0
IE		0	13	18	13		0	2	25	24		0	6	24	27
IT		0	1	0	0	1	1	8	0	0	1	0	10	0	0
LT	74	59	74	45	47	94	82	44	63	57	94	110	64	77	80
LU		0	0	21	15		0	1	92	84		0	3	50	33
MT		0	0	0	0		0	1	0	0		0	3	0	0
NL		2	7	20	19		0	5	21	20	2	2	6	54	45
PL	4	2	14	47	50	1	2	22	49	48	4	4	23	72	63
PT		0	0	0	0		0	0	0	0	2	0	0	0	0
RO		2	4	0	0		1	4	0	0		2	3	0	0
SE		0	6	6	5	1	1	13	89	80	3	1	13	181	150
SI		0	0	0	0		0	0	0	0		0	0	0	0
SK		0	0	0	0		0	1	0	0		0	3	0	0
UK		0	30	2973	2920	2	2	24	5880	5249	3	2	71	5146	4232
TOTAL	111	92	243	3661	3553	137	120	253	8088	7268	152	174	406	7861	6458



								MALTA							
			2014					2015					2016		
MS	Convi- ctions	Notifica- tions	Sent Requests	Received Requests	Replies to Requests	Convi- ctions	Notifica- tions	Sent Requests		Replies to Requests	Convi- ctions	Notifica- tions	Sent Requests		Replies to Requests
AT	1	0	0	0	0	0	0	0	0	0	0	0	0	49	42
BE	1	0	0	0	0	2	0	0	0	0	2	0	0	0	0
BG	9	0	0	0	0	19	0	0	0	0	30	0	0	0	0
CY	0	0	0	0	0	0	0	0	0	0	0	0	0	0	0
CZ	2	0	0	0	0	1	0	0	0	0	0	0	0	0	0
DE	5	0	0	0	0	5	0	0	0	0	5	0	0	0	0
DK	1	0	0	0	0	0	0	0	0	0	0	0	0	0	0
EE	0	0	0	0	0	0	0	0	0	0	1	0	0	0	0
EL	2	0	0	0	0	0	0	0	0	0	1	0	0	0	0
ES	10	0	0	0	0	7	0	0	0	0	8	0	0	0	0
FI	1	0	0	0	0	1	0	0	0	0	1	0	0	0	0
FR	10	0	0	0	0	9	0	0	0	0	14	0	0	0	0
HR	1	0	0	0	0	0	0	0	0	0	1	0	0	0	0
HU	7	0	0	0	0	0	0	0	0	0	3	0	0	0	0
IE	1	0	0	0	0	5	0	0	0	0	2	0	4	11	10
IT	42	0	0	0	0	47	0	0	0	0	33	0	0	0	0
LT	5	0	0	0	0	0	0	0	0	0	1	0	0	0	0
LU	0	0	0	0	0	0	0	0	0	0	0	0	0	0	0
LV	0	0	0	0	0	0	2	0	1	0	0	5	0	3	3
NL	5	0	0	0	0	3	0	0	0	0	1	0	0	0	0
PL	6	0	0	0	0	4	0	0	0	0	6	0	0	0	0
PT	3	0	0	0	0	0	0	0	0	0	1	0	0	0	0
RO	21	0	0	0	0	36	0	0	0	0	16	0	0	0	0
SE	7	0	0	0	0	6	0	0	0	0	4	0	0	0	0
SI	0	0	0	0	0	0	0	0	0	0	0	0	0	0	0
SK	0	0	0	0	0	2	0	0	0	0	1	0	0	0	0
UK	30	0	0	0	0	50	0	0	0	0	76	0	0	0	0
TOTAL	172	0	0	0	0	197	2	0	1	0	207	5	4	63	55

							THE	NETHERLA	ANDS						
			2014					2015					2016		
MS	Convi- ctions	Notifica- tions	Sent Requests	Received Requests	Replies to Requests	Convi- ctions	Notifica- tions	Sent Requests	Received Requests	Replies to Requests	Convi- ctions	Notifica- tions	Sent Requests	Received Requests	Replies to Requests
AT	49	71	77	307	306	53	49	125	380	382	43	31	120	436	435
BE	547	690	758	225	226	502	532	1075	425	426	525	369	1344	676	674
BG	964	419	179	6	6	966	428	186	2	2	928	372	252	1	1
СҮ	3	7	3	0	0	4	2	5	3	3	6	4	12	1	1
CZ	92	72	68	297	297	113	52	73	308	307	96	58	76	388	388
DE	828	1070	1492	4077	4071	831	1012	1823	6207	6214	756	720	2152	6568	6558
DK	27	7	67	54	52	28	10	79	92	91	26	7	87	105	105
EE	53	27	13	1	1	50	26	22	6	6	43	22	18	14	14
EL	289	256	89	0	0	259	150	166	0	0	287	145	255	0	0
ES	357	332	417	39	40	358	267	502	85	85	393	228	578	104	104
FI	15	8	32	15	14	14	5	53	40	39	24	12	53	50	50
FR	336	453	359	841	838	271	321	494	733	736	313	226	587	729	728
HR	47	7	12	0	0	48	107	50	2	2	44	58	59	3	3
HU	306	66	68	1	1	330	245	143	1	1	376	173	238	4	4
IE	71	119	88	32	32	65	67	116	25	24	88	73	145	34	34
IT	515	467	258	1	1	481	397	139	0	0	605	351	125	1	1
LT	355	222	73	57	58	315	239	78	38	38	377	206	107	24	24
LU	5	6	11	69	66	2	10	20	150	150	6	4	26	79	80
LV	217	96	20	7	6	220	135	21	5	5	275	144	54	6	6
MT	6	0	0	0	0	7	0	0	0	0	5	0	0	0	0
PL	5414	2439	542	180	178	5548	3016	618	214	215	6566	2900	983	259	254
PT	531	0	0	0	0	529	0	0	0	0	543	0	0	0	0
RO	776	446	292	18	18	705	522	343	25	25	891	497	420	19	17
SE	43	19	49	38	38	42	17	79	158	157	44	15	121	214	213
SI	34	0	0	0	0	26	0	0	0	0	17	0	0	0	0
SK	138	0	0	0	0	156	70	38	0	0	162	88	72	4	4
UK	682	868	849	730	731	613	639	1000	3012	2992	579	471	1220	2965	2988
TOTAL	12700	8167	5816	6995	6980	12536	8318	7248	11911	11900	14018	7174	9104	12684	12686



								POLAND	I						
			2014					2015					2016		
MS	Convi- ctions	Notifica- tions	Sent Requests	Received Requests	Replies to Requests	Convi- ctions	Notifica- tions	Sent Requests	Received Requests	Replies to Requests	Convi- ctions	Notifica- tions	Sent Requests		Replies to Requests
AT	11	15	119	2499	2459	14	18	98	1482	1520	14	20	135	1127	1115
BE	23	30	77	15	14	15	28	97	57	57	32	41	125	57	55
BG	290	299	79	0	0	235	258	48	1	1	240	242	68	0	0
СҮ	0	7	29	2	2	0	1	27	6	6	3	3	34	5	4
CZ	114	121	104	1788	1771	84	104	136	1678	1686	94	93	145	2292	2288
DE	243	686	1173	24989	24800	238	671	2935	25547	25456	259	782	2514	29033	27995
DK	19	20	77	56	55	6	6	64	77	76	11	17	90	98	96
EE	21	16	27	4	4	21	19	21	8	7	20	20	41	18	19
EL	8	14	61	0	0	4	12	60	0	0	6	12	85	0	0
ES	20	33	128	45	47	46	44	188	512	506	28	34	251	587	589
FI	4	6	49	53	51	4	7	44	93	94	5	8	45	93	89
FR	38	49	174	820	814	32	49	235	708	713	55	72	346	653	648
HR	13	0	19	0	0	6	26	25	3	3	6	3	45	1	1
HU	25	28	39	0	0	20	23	65	1	1	15	16	69	0	0
IE	6	17	400	98	97	8	11	524	56	52	10	9	482	116	119
IT	71	75	67	5	6	75	90	104	0	0	80	84	87	0	0
LT	241	248	62	49	47	250	203	83	63	65	230	256	97	116	96
LU	1	4	28	41	39	0	1	29	116	117	0	0	41	79	77
LV	65	76	47	14	13	92	73	49	22	22	93	100	72	23	22
MT	1	0	0	0	0	0	0	0	0	0	0	0	0	0	0
NL	36	51	180	542	523	41	49	214	618	616	40	49	259	983	983
PT	8	0	0	0	0	12	0	0	0	0	16	0	0	0	0
RO	211	231	80	1	1	187	212	54	7	7	258	283	92	9	7
SE	21	70	89	83	81	22	30	117	221	218	32	36	115	372	359
SI	2	0	0	0	0	2	0	0	0	0	9	0	0	0	0
SK	96	0	0	0	0	79	306	78	10	10	71	83	84	48	45
UK	26	41	540	10779	10584	40	52	867	23736	23540	54	71	989	26393	26322
TOTAL	1614	2137	3648	41883	41408	1533	2293	6162	55022	54773	1681	2334	6311	62103	60929

							I	ROMANI	A						
			2014					2015					2016		
мѕ	Convi- ctions	Notifica- tions	Sent Requests	Received Requests	Replies to Requests	Convi- ctions	Notifica- tions	Sent Requests	Received Requests	Replies to Requests	Convi- ctions	Notifica- tions	Sent Requests	Received Requests	Replies to Requests
AT	4	11	48	2151	2045	6	6	42	2653	2713	2	2	54	3201	3208
BE	2	10	28	87	66	2	4	22	145	166	5	3	36	179	164
BG	38	4	10	4	4	83	155	17	3	3	67	84	10	1	1
CY	0	0	8	49	49	1	0	4	24	26	1	1	6	10	10
CZ	0	7	2	967	930	6	3	3	1175	1333	0	1	5	1465	1487
DE	48	9	126	14561	12021	40	41	136	20937	21939	42	13	111	24463	23349
DK	0	1	12	64	60	4	2	3	74	78	0	1	13	114	107
EE	0	0	0	0	0	0	0	0	6	3	0	0	6	12	15
EL	6	0	34	0	0	11	25	43	0	0	6	5	28	0	0
ES	9	0	106	649	594	8	23	107	3449	3400	7	5	72	2939	2949
FI	0	0	1	137	115	1	1	1	164	157	0	0	5	224	225
FR	14	3	88	2530	2416	14	21	107	1939	2425	14	7	101	1931	1955
HR	0	0	0	0	0	0	2	2	1	1	0	1	2	2	2
HU	53	0	0	0	0	44	91	29	6	6	47	30	21	7	6
IE	1	2	3	135	147	0	0	5	100	102	2	1	10	128	129
IT	62	40	212	57	49	83	155	256	10	15	62	60	272	11	10
LT	0	0	0	5	5	0	0	0	9	9	1	0	6	13	13
LU	0	1	1	97	73	1	0	3	219	238	0	0	3	159	168
LV	0	0	0	4	4	1	1	0	4	4	6	1	0	3	3
MT	0	0	0	0	0	0	0	0	0	0	0	0	0	0	0
NL	5	1	18	292	281	2	11	25	343	373	5	6	19	420	417
PL	22	3	1	80	83	12	22	7	54	53	18	5	9	92	86
PT	0	0	0	0	0	1	0	0	0	0	3	0	0	0	0
SE	0	0	5	51	32	2	1	8	202	215	0	0	11	333	318
SI	2	0	0	0	0	3	0	0	0	0	1	3	7	0	0
SK	4	0	0	0	0	4	4	5	13	11	5	3	10	47	47
UK	5	3	53	8095	7913	4	18	56	18988	18832	1	0	75	22052	22167
TOTAL	275	95	756	30015	26887	333	586	881	50518	52102	295	232	892	57806	56836



								SWEDEN	I						
			2014					2015					2016		
MS	Convi- ctions	Notifica- tions	Sent Requests	Received Requests	Replies to Requests	Convi- ctions	Notifica- tions	Sent Requests		Replies to Requests	Convi- ctions	Notifica- tions	Sent Requests		Replies to Requests
AT	16	17	26	176	179	17	17	115	177	176	12	11	186	192	192
BE	17	14	35	2	2	11	8	94	9	9	9	13	170	7	7
BG	109	65	5	1	0	122	119	65	1	1	133	114	118	0	0
СҮ	2	1	1	0	0	0	0	47	2	2	3	0	75	1	0
CZ	12	10	9	67	67	22	23	64	103	102	21	20	117	152	150
DE	103	0	1	0	0	105	0	342	318	305	95	0	597	540	518
DK	540	606	98	85	84	441	414	305	119	110	404	387	489	142	141
EE	119	73	18	3	3	112	113	95	13	7	100	96	180	24	28
EL	50	11	20	0	0	45	42	73	0	0	42	42	137	0	0
ES	55	51	46	8	7	74	73	157	117	116	64	61	240	157	157
FI	918	939	71	372	366	924	1111	220	438	432	745	678	316	520	506
FR	43	25	35	161	161	34	34	161	251	249	29	33	258	212	200
HR	44	27	3	0	0	34	36	55	6	6	48	42	104	0	0
HU	88	43	11	1	1	69	65	72	9	9	71	64	129	0	0
IE	11	12	7	10	10	6	4	59	6	5	9	12	105	16	16
IT	58	44	20	0	0	41	48	144	1	1	52	44	222	1	1
LT	413	275	45	64	63	394	360	217	60	60	342	292	264	106	102
LU	0	0	2	12	11	1	0	48	97	96	0	1	97	52	52
LV	128	20	6	6	6	112	106	89	13	13	115	125	181	13	13
MT	0	0	0	0	0	1	0	0	0	0	0	0	0	0	0
NL	61	51	38	49	47	50	59	158	79	79	44	39	214	121	119
PL	1.108	872	83	89	85	1105	1073	221	117	114	942	905	372	115	110
PT	18	0	0	0	0	18	0	0	0	0	20	0	0	0	0
RO	579	316	51	5	5	666	589	202	8	8	648	660	333	11	11
SI	6	0	0	0	0	8	0	0	0	0	4	0	0	0	0
SK	94	0	0	0	0	92	71	65	4	4	101	87	124	0	0
UK	76	62	79	419	408	88	92	156	812	790	85	67	248	821	839
TOTAL	4668	3534	710	1530	1505	4592	4457	3224	2760	2694	4138	3793	5276	3203	3162

								SLOVAKI/	4						
			2014					2015					2016		
MS	Convi- ctions	Notifica- tions	Sent Requests	Received Requests	Replies to Requests	Convi- ctions	Notifica- tions	Sent Requests	Received Requests	Replies to Requests	Convi- ctions	Notifica- tions	Sent Requests	Received Requests	Replies to Requests
AT	27	24	1	993	981	30	33	32	1259	1252	15	23	67	1553	1545
BE	4	0	0	0	0	3	7	2	1	1	6	8	9	0	0
BG	25	0	0	0	0	25	0	0	0	0	21	0	0	0	0
СҮ	0	0	0	0	0	0	1	0	0	0	0	0	1	1	1
CZ	157	0	0	0	0	140	0	0	0	0	102	234	294	23739	23720
DE	15	0	0	0	0	17	22	14	1800	1778	10	19	31	2317	2313
DK	1	0	0	0	0	0	0	2	7	7	0	1	0	0	0
EE	0	0	0	0	0	0	0	2	1	1	0	2	0	4	4
EL	3	0	0	0	0	3	0	0	0	0	1	0	0	0	0
ES	1	0	1	1	1	1	2	3	53	52	4	6	8	103	106
FI	0	0	0	0	0	0	0	0	13	9	1	1	0	13	13
FR	2	2	0	340	329	4	6	2	336	329	6	8	6	297	297
HR	12	0	0	0	0	7	0	0	0	0	2	0	0	0	0
HU	93	0	0	0	0	80	0	0	0	0	79	197	0	3	3
IE	1	0	0	0	0	0	0	2	3	3	0	0	2	14	14
IT	15	0	0	0	0	12	17	7	0	0	4	15	14	0	0
LT	1	0	0	0	0	2	0	0	2	2	2	6	0	13	13
LU	0	0	0	0	0	0	2	2	18	18	0	0	0	18	18
LV	1	0	0	0	0	1	1	0	1	1	1	3	0	3	3
MT	0	0	0	0	0	0	0	0	0	0	0	0	0	0	0
NL	3	0	0	0	0	0	0	0	38	36	3	6	4	72	72
PL	61	0	0	0	0	51	95	10	78	77	43	102	48	84	79
PT	1	0	0	0	0	5	0	0	0	0	2	0	0	0	0
RO	35	0	0	0	0	43	49	13	5	5	47	115	47	10	10
SE	1	0	0	0	0	0	2	4	65	64	0	0	0	124	123
SI	2	0	0	0	0	4	0	0	0	0	4	0	0	0	0
UK	4	0	0	0	0	4	7	6	2993	2974	4	11	11	3496	3483
TOTAL	465	26	2	1334	1311	432	244	101	6673	6609	357	757	542	31864	31817

							UNIT	ED KING	DOM						
			2014					2015					2016		
MS	Convi- ctions	Notifica- tions	Sent Requests	Received Requests	Replies to Requests	Convi- ctions	Notifica- tions	Sent Requests	Received Requests	Replies to Requests	Convi- ctions	Notifica- tions	Sent Requests	Received Requests	Replies to Requests
AT	32	23	146	624	619	28	32	292	381	383	29	26	316	412	402
BE	104	64	449	8	8	123	140	788	44	42	133	119	662	71	70
BG	473	0	0	0	0	562	303	627	2	2	582	576	845	0	0
CY	90	55	153	16	16	101	112	222	16	15	110	95	145	7	7
CZ	1052	0	0	0	0	929	0	0	0	0	798	672	1988	1054	1044
DE	545	383	1790	1933	1903	540	544	2858	1939	1933	523	513	2998	2243	2146
DK	66	45	233	36	33	82	90	348	80	80	84	75	438	94	93
EE	159	103	226	1	1	150	145	347	8	4	129	123	349	17	21
EL	105	82	257	0	0	137	144	670	0	0	100	103	630	0	0
ES	383	286	865	177	170	412	455	2784	3769	3707	519	479	2190	4482	4470
FI	13	9	68	121	119	32	38	175	106	106	31	29	167	126	120
FR	616	432	957	758	747	554	662	1930	640	648	552	540	1997	773	761
HR	25	0	0	0	0	34	74	63	1	1	40	38	204	4	4
HU	530	403	949	1	1	553	536	1749	6	5	533	516	2168	7	6
IE	4517	3043	2625	287	284	5166	5402	5100	387	381	4486	4727	7735	934	929
IT	697	899	1442	3	3	706	818	3092	2	2	635	664	3634	1	1
LT	5025	3517	6276	788	780	4570	5017	10786	471	463	4290	4248	10083	359	352
LU	10	0	0	0	0	6	0	0	0	0	2	0	3	31	5
LV	2628	1746	2973	30	29	2348	2502	5880	24	25	1998	1984	5146	71	67
MT	44	0	0	0	0	52	0	0	0	0	29	0	0	0	0
NL	423	249	730	849	840	534	865	3012	1000	1002	591	552	2965	1220	1211
PL	9449	6047	10779	540	538	10317	10616	23736	867	851	9729	9206	26393	989	969
PT	1525	0	0	53	0	1664	0	0	0	0	1715	0	0	0	0
RO	6229	4404	8095	0	53	6254	6781	18988	56	54	6696	6519	22052	75	70
SE	110	82	419	79	78	149	155	812	156	154	128	141	821	248	243
SI	9	0	0	0	0	9	0	0	0	0	21	0	0	0	0
SK	1056	0	0	0	0	1134	1149	2993	6	6	1026	944	3496	11	9
TOTAL	35915	21872	39432	6304	6222	37146	36580	87252	9961	9864	35509	32889	97425	13229	13000